

### The evolvability of programmable hardware

Karthik Raman and Andreas Wagner

*J. R. Soc. Interface* published online 9 June 2010 doi: 10.1098/rsif.2010.0212

Supplementary data	"Data Supplement" http://rsif.royalsocietypublishing.org/content/suppl/2010/06/09/rsif.2010.0212.DC1.htm I
References	This article cites 31 articles, 8 of which can be accessed free http://rsif.royalsocietypublishing.org/content/early/2010/06/09/rsif.2010.0212.full.html# ref-list-1
P <p< th=""><th>Published online 9 June 2010 in advance of the print journal.</th></p<>	Published online 9 June 2010 in advance of the print journal.
Rapid response	Respond to this article http://rsif.royalsocietypublishing.org/letters/submit/royinterface;rsif.2010.0212v1
Subject collections	Articles on similar topics can be found in the following collections
	biophysics (290 articles)
Email alerting service	Receive free email alerts when new articles cite this article - sign up in the box at the top right-hand corner of the article or click here

Advance online articles have been peer reviewed and accepted for publication but have not yet appeared in the paper journal (edited, typeset versions may be posted when available prior to final publication). Advance online articles are citable and establish publication priority; they are indexed by PubMed from initial publication. Citations to Advance online articles must include the digital object identifier (DOIs) and date of initial publication.

To subscribe to J. R. Soc. Interface go to: http://rsif.royalsocietypublishing.org/subscriptions





J. R. Soc. Interface doi:10.1098/rsif.2010.0212 Published online

# The evolvability of programmable hardware

Karthik Raman<sup>1,2,\*</sup> and Andreas Wagner<sup>1,2,3</sup>

<sup>1</sup>Department of Biochemistry, University of Zurich, Winterthurerstrasse 190, 8057 Zurich, Switzerland <sup>2</sup>Swiss Institute of Bioinformatics, Quartier Sorge, Batiment Genopode, 1015 Lausanne, Switzerland <sup>3</sup>The Santa Fe Institute, 1399 Hyde Park Road, Santa Fe, NM 87501, USA

In biological systems, individual phenotypes are typically adopted by multiple genotypes. Examples include protein structure phenotypes, where each structure can be adopted by a myriad individual amino acid sequence genotypes. These genotypes form vast connected 'neutral networks' in genotype space. The size of such neutral networks endows biological systems not only with robustness to genetic change, but also with the ability to evolve a vast number of novel phenotypes that occur near any one neutral network. Whether technological systems can be designed to have similar properties is poorly understood. Here we ask this question for a class of programmable electronic circuits that compute digital logic functions. The functional flexibility of such circuits is important in many applications, including applications of evolutionary principles to circuit design. The functions they compute are at the heart of all digital computation. We explore a vast space of  $10^{45}$  logic circuits ('genotypes') and  $10^{19}$  logic functions ('phenotypes'). We demonstrate that circuits that compute the same logic function are connected in large neutral networks that span circuit space. Their robustness or fault-tolerance varies very widely. The vicinity of each neutral network contains circuits with a broad range of novel functions. Two circuits computing different functions can usually be converted into one another via few changes in their architecture. These observations show that properties important for the evolvability of biological systems exist in a commercially important class of electronic circuitry. They also point to generic ways to generate fault-tolerant, adaptable and evolvable electronic circuitry.

Keywords: evolvable hardware; fault-tolerance; adaptive systems; neutral networks

### 1. INTRODUCTION

Biological systems are shaped by mutation and natural selection. At various levels of organization, they exhibit robustness to perturbations. That is, they are able to survive an onslaught of disruptive agents, such as hostile environments and random mutations of their genetic material. In addition, they show a remarkable ability to adapt and evolve novel properties through such random mutations (Wagner 2005b). In other words, biological systems are evolvable. In contrast, man-made systems are often a product of rational design, rather than biological evolution. They are often not as robust as biological systems (Kitano 2005), particularly to perturbations that have not been anticipated during the design stage. In other words, they are often fragile: the modification or removal of components often results in catastrophic failure. As a result, their ability to acquire novel and useful features through random change is limited. Nevertheless, there have been many attempts to design systems that exhibit high levels of robustness (Ray 1991; Thompson 1996*a*; Tempesti *et al.* 1997; Millet & Heudin 1998; Bradley & Tyrrell 2000; Hartmann & Haddow 2004).

Biological systems on different levels of organization share properties important for both their robustness and their ability to evolve novel features. Biological macromolecules, such as proteins and RNA, serve to illustrate these properties. Their genotypes (amino acid or nucleotide sequences) exist in vast genotype spaces. In such a space, genotypes are neighbours if they differ in one system component (amino acids or nucleotides). A genotype's neighbourhood consists of all its neighbours. Genotypes form *phenotypes*, threedimensional conformations of molecules with specific biological functions. Typically, any one phenotype can be formed by many different genotypes (Schuster et al. 1994; Wagner 2008a). These genotypes span one or more vast genotype networks or neutral networks (Schuster et al. 1994; Wagner 2008a), connected sets of genotypes that span genotype space and that have

<sup>\*</sup>Author for correspondence (aw@bioc.uzh.ch).

Electronic supplementary material is available at http://dx.doi.org/10.1098/rsif.2010.0212 or via http://rsif.royalsocietypublishing.org.

Figure 1. (Opposite.) Digital logic circuits and circuit space. (a) The standard symbols for logic gates along with the functions they represent. (b) An example of a digital logic circuit comprising four  $(2 \times 2)$  gates, akin to a field-programmable gate array. The circuit comprises four logic gates, represented by the symbols shown in (a). Each of the gates has two inputs and one output. The entire array has  $n_{\rm I} = 4$  input ports and  $n_{\rm O} = 4$  output ports; the array maps a Boolean function having four input variables to four output variables. The connections between the various columns or 'levels' in the array are 'feed-forward'; i.e. the inputs to each element in a column of the array can come only from the outputs of any of the elements from previous columns. There are four outputs from the array, which can be mapped to any of the four gate outputs. (c) The concept of neighbours in circuit space. The panel shows six circuits with  $2 \times 2$  logic gates and two inputs and two outputs per circuit. The figure shows a circuit  $C_1$  (thick ellipse) and some of its neighbours in circuit space, that is circuits that differ from it in one of the four possible kinds of elementary circuit change. For example,  $C_2$  differs from  $C_1$  in internal wiring,  $C_3$  differs in the logic function computed by one of the four gates,  $C_5$  differs in an input mapping to one of the gates and  $C_6$ , which differs in the output mapping. The circuit  $C_4$  differs from  $C_1$  in two elementary changes and is therefore not its neighbour in circuit space; however, it is a neighbour of  $C_3$  and  $C_5$ . The differences between  $C_1$  and the other circuits are shown by shaded grey boxes.

the same phenotype. Each genotype typically has multiple neighbours with the same phenotype. Genotypes are thus typically to some extent robust to mutations changing individual system components. The existence of such genotype networks means that two molecules (genotypes  $G_1$  and  $G_2$ ) can have identical phenotypes but very different genotypes. At the same time, molecules in the neighbourhood of  $G_1$  and  $G_2$  can adopt very different novel phenotypes. This means that (i) small mutational changes can gradually transform  $G_1$  into  $G_2$ , yet leave the phenotype unchanged, while (ii) mutations that occur during this transformation can uncover novel phenotypes. These properties exist in molecules such as proteins (Lipman & Wilbur 1991; Babajide et al. 1997; Ferrada & Wagner 2008) and RNA (Schuster et al. 1994; Huynen 1996; Wagner 2008b), regulatory circuits (Ciliberti et al. 2007; Munteanu & Solé 2008) and metabolic networks (Rodrigues & Wagner 2009). We here ask whether man-made systems such as electronic circuits can display similar organizational principles, or whether there are fundamental differences between their organization and that of biological systems. The answers may help design complex yet robust man-made systems with specific functions, while facilitating their functional versatility.

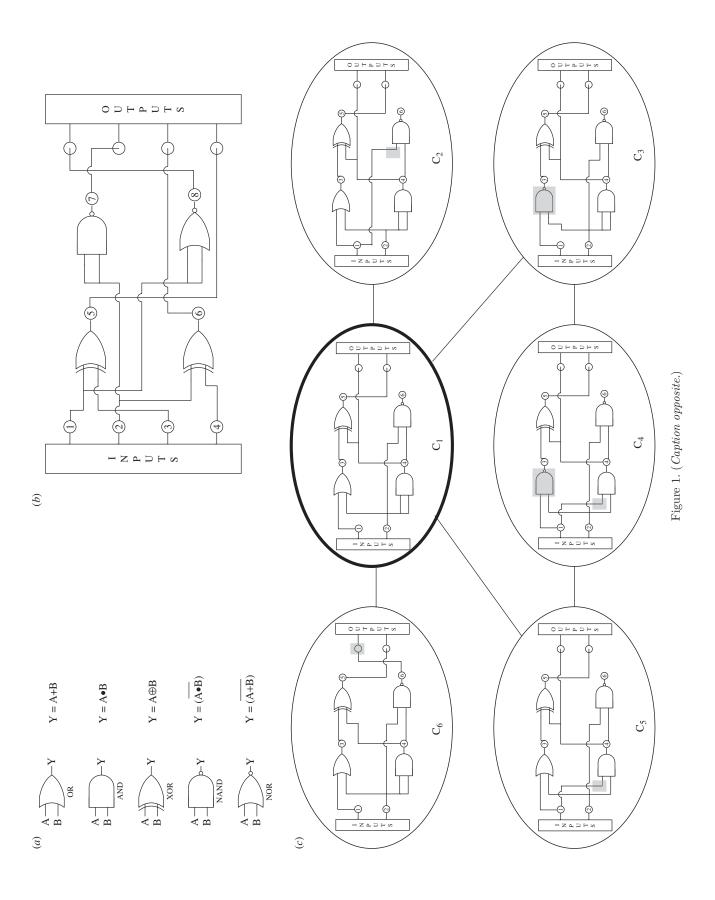
Like biological systems, man-made systems are subject to two different kinds of change: (i) change in their external environment, such as changing temperature, pressure or chemical composition and (ii) change in their internal system components—the analogue of mutations. Robustness to the latter kind of change is of particular importance in biological systems, because it can facilitate innovation (Wagner 2005b). We will thus focus on such internal change.

Since the classic work of von Neumann (1956) and McCulloch (1960) on the construction of *reliable* systems from unreliable components, the design of man-made 'fault-tolerant' systems that are robust to internal change has received much attention (Tempesti *et al.* 1997; Millet & Heudin 1998; Bradley & Tyrrell 2000; Hartmann & Haddow 2004; Coren & Krishna 2007; Macia & Solé 2009). Such past efforts are not limited to questions about robust system design. They also show that man-made systems such as digital circuits can be designed to adapt and evolve their function (Koza 1992; Haddow & Tufte 2000; Miller *et al.* 2000; Yu & Miller 2001; Hartmann & Haddow 2004; Banzhaf & Leier 2006; Greenwood 2007). More generally, the similarities and differences between the organization of biological networks and man-made systems have been a subject of great interest (Ferrer i Cancho *et al.* 2001; Solé *et al.* 2002; Kitano 2005; Wagner 2005*b*).

Evolutionary principles have been applied in computer science to solve large and complex optimization and design problems, using techniques broadly classified as evolutionary computation (Holland 1992; Mitchell 1996). These techniques implement various aspects of evolution, such as random variation, reproduction and selection *in silico*, to identify novel solutions to complex problems. In evolvable hardware, such techniques are applied to electronic circuits and devices. These techniques can automatically generate designs of digital circuits, as well as electronic circuits that are robust to noise and faults (Hartmann & Haddow 2004). Hardware may be evolved intrinsically, on hardware itself, or extrinsically, using computer simulations (Upegui & Sanchez 2008). Intrinsic evolution of hardware is often done using field-programmable gate arrays (FPGAs) (Thompson 1995, 1996b, 1997; Harvey & Thompson 1996; Hollingworth et al. 2000).

FPGAs are silicon-based programmable digital logic circuits built from transistors. They generally consist of a two-dimensional array of 'logic gates', hardware units that compute elementary logic functions (e.g. OR, AND, NAND, etc.) Importantly, both the functions each gate computes, and how the gates are interconnected can be altered, hence the name 'fieldprogrammable'. This ability to dynamically reconfigure a circuit means that a single FPGA can serve very different computational purposes. The inputs to the entire array are binary variables, usually represented as zeroes and ones. The same holds for the array output. In other words, FPGAs compute Boolean logic functions (figure 1a, b). Which logic function a particular array computes depends on its internal gates and on its wiring. FPGAs often have a feedforward architecture, where a gate's input can be connected to the output of any preceding gate in the array. FPGAs are widely used in various fields such as image processing, digital signal processing and high-performance computing applications, such as fast Fourier transforms (Meyer-Baese 2007).

Several reasons make FPGAs attractive for our purpose. First, while usually implemented in hardware, they are conducive to computational modelling.



Second, they can be built to allow a vast number of configurations that compute different functions. Third, the functions they compute are universally important in digital computation (Balch 2003; Greenwood 2007; Meyer-Baese 2007). Fourth, the computational abilities of any one FPGA can be evaluated rapidly. This property facilitates our analysis below, which requires examination of vast numbers of such circuits.

In this contribution, we will systematically explore a vast set or 'space' of FPGA configurations or circuits, and the logic functions these circuits compute. This circuit space is an analogue to the genotype space of biological systems. Each circuit in this space corresponds to a single genotype. A circuit is completely specified through the identity of all its individual logic gates, as well as through their interconnections. The function that any one circuit computes is an analogue to a biological phenotype. Since every circuit computes exactly one function, these definitions specify a mapping from circuits (genotypes) to functions (phenotypes). We will call two circuits to be neighbours if their configuration differs minimally, either through a change in the identity of a single gate, or through an elementary change in their wiring (figure 1c). We can thus think of the circuit space as a graph, where adjacent nodes correspond to neighbouring circuits. With these concepts in mind, we will ask questions such as the following. How 'robust' is a typical circuit to changes in the wiring/configuration? Do neutral networks exist in this configuration space? Can circuits with significantly different configuration compute the same function? Does the organization of circuit space facilitate or hinder the adoption of novel phenotypes (logic function computations) through small numbers of gate changes?

### 2. RESULTS

#### 2.1. Circuit spaces and logic functions

The circuits we discuss in detail have  $n_{\rm I} = 4$  input and  $n_{\rm O} = 4$  output bits, as well as *m* columns of logic gates, each of which contain n gates. That is, a circuit consists of  $m \times n$  total gates. We allow the five most commonly different kinds of two-input logic gates, that is OR, AND, XOR, NAND, NOR (figure 1a). Even for small numbers of input bits, output bits and internal gates, these specifications allow a very large number of circuits. Column 2 of the electronic supplementary material table S1 shows the size of the circuit space (number of possible circuits; see electronic supplementary material) for different circuit sizes. Even the smallest size circuit we consider  $(3 \times 3 = 9 \text{ gates})$ has an astronomical number of more than  $10^{24}$  circuit configurations, a number that rises to more than  $10^{116}$ , for circuits with  $6 \times 6$  gates. To represent the circuits, we use a representation based on the Cartesian genetic programming approach, developed by Miller (1999; Miller & Thomson 2000; see §4.1).

As mentioned earlier, a circuit space can be viewed as a graph. Two circuits (nodes) are neighbours or connected by an edge, if they vary only by an elementary change in configuration (figure 1c). Such elementary changes affect the identity of a single logic gate (circuit

e  $(C_2)$ , or a (single) change in the array input mappings  $(C_5)$  or output mappings  $(C_6)$ . We define the shortest distance between two different circuits as the number of edges (elementary changes) in the shortest path separating them. Circuit configurations can be represented as vectors of integers that describe the inputs to each of the logic gates, the logic function computed by each gate, as well as the circuit output (see the electronic supplementary material). For a circuit of size  $m \times n$ with  $n_0$  outputs, the size of this representation is  $3mn + n_0$ , which is also the maximal distance (diameter) of the circuit space. For example, the maximal circuit distance of  $4 \times 4$  circuits with four outputs is given by 52 elementary changes. Below, we highlight our observations for circuits of

Below, we highlight our observations for circuits of size  $4 \times 4$ , since this number strikes a balance between circuit complexity and computational tractability. However, we will also explore how our observations depend on circuit size, by examining a broader class of circuits whose sizes range from  $3 \times 3$  to  $6 \times 6$  gates. We note that the complexity of the systems we study, both in terms of circuit numbers and functions, is comparable to that of genotypes and phenotypes in complex biological systems (Lipman & Wilbur 1991; Schuster *et al.* 1994; Wagner 2008*b*).

 $C_3$  in figure 1c), a change in one of the inputs to a gate

### 2.2. Some logic functions are frequent, others rare in circuit space

In analogy to biological systems, we define a logic function's circuit set or neutral set as the set of circuits that compute this function. Any one circuit set can consist of one or more connected *neutral networks*, which we define as connected subsets computing the same function. Since the circuit space for our focal circuits is very large (approx.  $10^{45}$ ), an exhaustive analysis is impossible. We thus sample circuits from this space at random and uniformly, that is, with equal probability. To assess the size distribution of circuit sets for different logic functions, we sampled a large number of  $2 \times 10^{6}$ circuits from the genotype space at random (see the electronic supplementary material) and recorded the function each circuit computed. Figure 2a shows a rank histogram for the logic functions a  $4 \times 4$  circuit computes. For this plot, we assigned each function a rank based on the number of circuits in our sample that compute it. The most frequent function is assigned rank 1. The vertical axis of the figure indicates the frequency of the function, defined as the number of times the function arose divided by the sample size  $(2 \times 10^7)$ . We see that a small number of functions are computed by many circuits, whereas many functions are computed by only few circuits in the sample. Electronic supplementary material, figure S1 shows analogous histograms for circuits of other sizes.

For the majority of the following analyses, we consider a set of 1000 logic functions, and a representative circuit computing each function. These 1000 functions include 750 of the functions with the highest frequency, and 250 functions selected at random. The latter comprise mostly functions that occurred only once in our sample, because such functions dominate our sample.

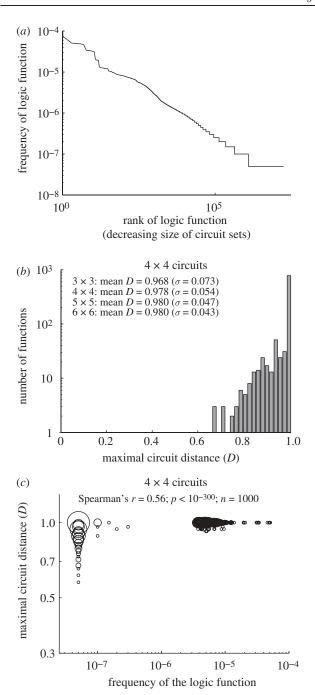


Figure 2. (a) Frequency of various logic functions across all sampled  $4 \times 4$  circuits. Note that both axes have a logarithmic scale; the 'tail' in the panel indicates that the vast majority of functions have a very low frequency; they appear only once in the circuits sampled. The distribution resembles a Zipf distribution (Zipf 1972). Similar distributions have been observed earlier for RNA (Schuster et al. 1994). (b) Very different circuits can compute the same function. Shown are the distributions of the maximum distance from a starting circuit (as a fraction of circuit space diameter), at the end of a random walk of 2000 steps. (c)Functions with larger circuit sets can be computed by more distant circuits. The vertical axis indicates the maximum distance from the starting circuit at the end of a random walk of 2000 steps (as a fraction of circuit space diameter). The horizontal axis indicates the frequency of the logic function. The sizes of the circles are proportional to the number of data points with a given distance D and frequency.

An analysis of circuits computing these functions helps understand generic properties of circuit space. To compare these generic properties with properties of individual functions, we analyse circuits computing two specific functions, the right-shift and the circular leftshift function (see the electronic supplementary material) below. We chose these two functions, because they are broadly important in a wide range of applications (Irvine 2007), such as image processing (Fisher 1997) and cryptography (Stallings 2006). We note that neither function appeared in our samples of  $2\times 10^7$  circuits of any size. We generated 100 distinct random circuits computing the right-shift and circular left-shift functions as described in the electronic supplementary material, and analysed properties of these sets of circuits below.

### 2.3. Circuits computing the same function form large connected networks

The different circuits computing a particular function might comprise a fragmented collection of circuits, where it is impossible to reach one circuit from another through small function-preserving changes. Conversely, all the circuits might lie on a single neutral network. In this case, it would be possible to navigate between circuits through small function-preserving changes. Since the entire circuit set for each function may be very large, we cannot exhaustively identify all its circuits and their connectivity in circuit space. However, we can analyse whether it is possible to reach one circuit from other circuits in the same circuit set through a number of elementary changes that leave the computed function unchanged. To examine the connectedness of circuit sets, we attempted to connect two circuits in a neutral set by means of a function-preserving random walk, as described in the electronic supplementary material. We did so for the circuit sets of the 1000 functions mentioned above. More precisely, in this analysis we focused on those functions for which our sample of  $2 \times 10^7$  circuits had contained more than one circuit per function. We found for each such function that all of the circuits computing the function lie on the same neutral network. In a similar fashion, we also examined the connectedness of the neutral sets of the right-shift and circular left-shift functions. Again, we found that the sets of 100 circuits that compute the right- and circular left-shift functions each belonged to the same neutral network, for  $3 \times 3$ ,  $4 \times 4$  and  $5 \times 5$  circuits. For larger circuits  $(6 \times 6)$ , the amount of computation to ascertain circuit connectedness became intractable.

Overall, these analyses indicate that a large number of circuits computing the same function are accessible from one another through a series of functionpreserving changes to a circuit. Even for the relatively 'rare' right-shift and circular left-shift functions, circuit sets are highly connected.

## 2.4. Very different circuits can compute the same function

The above analysis shows that neutral networks exist and connect most circuits computing a given function. We now ask how far neutral networks extend through circuit space. As mentioned above, the distance between two circuits in circuit space corresponds to the number of elementary changes required to transform one circuit to another. Within a neutral network, the maximal distance between two circuits measures how different two circuits that compute the same function can be in their organization. To estimate this maximum distance, we performed a random walk that started from a particular circuit, and subjected it to a series of small circuit changes (figure 1c) that were required to preserve the computed function. Figure 2b shows the distribution of the distance D from the starting  $4 \times 4$  circuit, at the end of 2000 steps of a function-preserving random walk for 1000 circuits discussed above, which compute 1000 different functions. Almost 80 per cent of these random walks reach a maximal distance of circuit space diameter (D=1). The mean distance reached by all random walks is given by D = 0.978. This means that the neutral networks of  $4 \times 4$  circuits typically span approximately 98 per cent of the circuit space's diameter. The inset in figure 2b shows the mean and standard deviation for the other circuit sizes we considered. In all examined cases, neutral networks span a very large fraction of circuit space. Figure 2c shows the association of the maximal circuit distance (D), computed as described above, with the frequency of the logic function, for the 1000 circuits discussed above. The figure shows that the maximal distance of circuits computing the same function is generally high, regardless of the function's frequency. This maximal distance increases modestly for functions with higher frequency. In other words, functions with larger circuit sets (horizontal axis) can be computed by cirdifferences in cuits that show greater their architecture (vertical axis). Electronic supplementary material, figure S2 reveals the same pattern for circuits of other sizes. These patterns are consistent with our observation that most circuits in a circuit set belong to the same neutral network.

A vivid example of the large diameter of neutral networks is given in the electronic supplementary material, figure S3a, which shows the distribution of circuit distance after a function-preserving random walk of 2000 steps for  $3 \times 3$  circuits computing the circular left-shift function. For 87 of the 100 circuits, this distance was equal to the circuit space's diameter. Larger circuits show the same phenomenon, as indicated by the numbers in the inset. As an example, electronic supplementary material, figure S3b shows two  $3 \times 3$  circuits that both compute the circular left-shift function. Careful examination shows that these two circuits are maximally different. They differ in every gate, input mapping, internal wiring and output mapping, yet belong to the neutral network. Electronic supplementary same material, figure S4 shows analogous observations for circuits computing the right-shift function.

# 2.5. Larger circuits are more robust to configuration changes and gate failure

Neighbouring circuits in circuit space that compute the same function are *neutral neighbours*. We define the

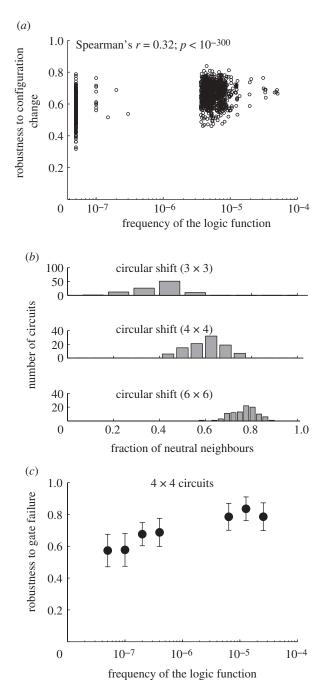


Figure 3. (a) Robustness of circuits is typically high. Circuits computing frequent functions have higher robustness, but this association is not strong. (b) Larger circuits computing circular left-shift are more robust. Note that the distribution of robustness is quite broad. (c) Circuits computing functions with higher frequency are more robust to gate failure. The distributions of robustness to gate failure, for  $4 \times 4$  circuits computing functions of different frequencies are shown. The 1000  $4 \times 4$  circuits have been grouped into seven bins based on the frequency of the logic functions they compute. The errors bars indicate 1 s.d.

robustness of a circuit as the fraction of its neighbours that are neutral neighbours. This quantity is an analogue of mutational robustness in biological systems (Wagner 2005b, 2008b), as well as of fault-tolerance in engineering (White & Miles 1996; Keymeulen *et al.* 2000). Figure 3a shows that the robustness of circuits computing different functions is generally high. Typically, more than half of a circuit's neighbours are neutral neighbours. Figure 3a also illustrates that circuits computing frequent functions (with large circuit sets) tend to have higher robustness, although this association is not strong. For example, function frequency and robustness of circuits computing a function show a weak positive Spearman rank correlation of r = 0.32 ( $p < 10^{-300}$ ; n = 1000) for the  $4 \times 4$ circuits shown in the figure. Similar observations hold for circuits of other sizes (electronic supplementary material, figure S5). We also observed that different circuits computing the same function have a broad distribution of robustness, with some circuits being much more robust than others. Figure 3b shows this distribution for circuits of different size that compute the circular left-shift function. This broad distribution of robustness exists for a wide variety of functions (also see the electronic supplementary material). Some but not all of this robustness is caused by changes in gates that do not participate in a computation, because circuits are also robust when we consider only changes in gates that do contribute to a computation (electronic supplementary material, figure S6). We also analysed the robustness of circuits towards a single gate failure and observed similar trends (see figure 3c and electronic supplementary material). To illustrate how different the robustness of two circuits can be, electronic supplementary material, figure S7 shows two examples of a  $3 \times 3$  circuit, one with low robustness of R = 0.272, another with high robustness of R = 0.753. Electronic supplementary material, figure S8 shows that the mean robustness of circuits generally increases with circuit size, for a wide range of functions with varying circuit set sizes.

# 2.6. Many new functions are accessible in the neighbourhood of 'evolving' circuits

In a biological system where a phenotype has a large genotype network, genotypes can change substantially without changing this phenotype. However, the phenotypes in different neighbourhoods of a genotype network can be quite different. In biological systems, this feature facilitates the exploration of new phenotypes (Ciliberti *et al.* 2007; Wagner 2008*b*). If it exists in technological systems, this feature has implications on the diversity of functions that can be executed with a given amount of configuration (circuit) change, but also for the ease with which evolvable hardware can acquire new functions.

To determine whether the circuits we study have this feature, let us first define a circuit's neighbourhood as comprising all its neighbours, circuits that differ from it by a single elementary change. We explored different neighbourhoods on a neutral network through functionpreserving random walks that start with a circuit  $C_0$ . During each step (circuit) of such a random walk, we first recorded the novel functions encountered in the circuit's neighbourhood. For this analysis, we defined a function as novel if it is computed by some neighbour of a circuit  $C_k$  in step k, but was not found in the neighbourhood of any previous circuit ( $C_i$ , i < k), during the random walk. Figure 4a shows the cumulative number of novel functions that becomes accessible during the random walk. This number is large and ever-increasing. The property we observe here is a typical characteristic of neutral networks in circuit space, and not a peculiarity of the neutral network of one function. For instance, electronic supplementary material, figure S9 shows the cumulative number of novel functions encountered in a function-preserving random walk for eight different circuits computing functions with widely varying frequencies.

In a next, complementary analysis, we determined the fraction of functions that are computed in the neighbourhood of a circuit during the random walk, but that are not found in the neighbourhood of the starting circuit. Specifically, we determined the fraction u, of functions that are computed by neighbours of one circuit  $(C_i)$ , but not the starting circuit,  $C_0$ , as  $u(C_0,$  $C_i = 1 - (|\mathcal{N}_0 \cap \mathcal{N}_i| / |\mathcal{N}_0 \cup \mathcal{N}_i|)$ . Here,  $\mathcal{N}_0$  and  $\mathcal{N}_i$  represent the sets of different functions computed by circuits in the neighbourhood of the circuits  $C_0$  and  $C_i$ , respectively, and  $|\mathcal{N}|$  denotes the number of functions in the set  $\mathcal{N}$ . Figure 4b shows a steep increase in this fraction at the beginning of the random walk. Even after as few as six changes of the starting circuit  $C_0$ , over two-thirds of the functions found in the neighbourhood are new, that is, they do not occur in the neighbourhood of  $C_0$ . Beyond the distance of one circuit space diameter of 52 changes, more than 80 per cent of functions are new. This property also holds for the neutral networks of functions with a wide range of frequencies as illustrated in the electronic supplementary material, figure S10. It is clear from these observations that a large number of different functions can be computed by the neighbours of a circuit encountered during a function-preserving random walk, even at small distances from the starting circuit.

## 2.7. Different neutral sets are often nearby in circuit space

We next asked how far one must travel in circuit space from one neutral set to find another neutral set whose members compute a specific function. To this end, we estimated the minimal distance between circuits computing different functions (see the electronic supplementary material). On the one hand, if this distance is typically large, then it would be rather difficult to reach a circuit computing a new function from another circuit through a small series of changes to the circuit's configuration. On the other hand, if this distance is generally small, then it would typically be possible to find a specific new function through a relatively small number of elementary changes to a given circuit.

We first estimated the minimum distance for 1000 pairs of random circuits, where one circuit computed the right-shift function, and the other computed the circular left-shift function. Figure 4c shows the distribution of the resulting distances. This distribution has a mean of D = 0.13 and is skewed towards small distances. The smallest distance in this distribution was D = 0.058, corresponding to three elementary changes. In other words, it is possible to change a circuit

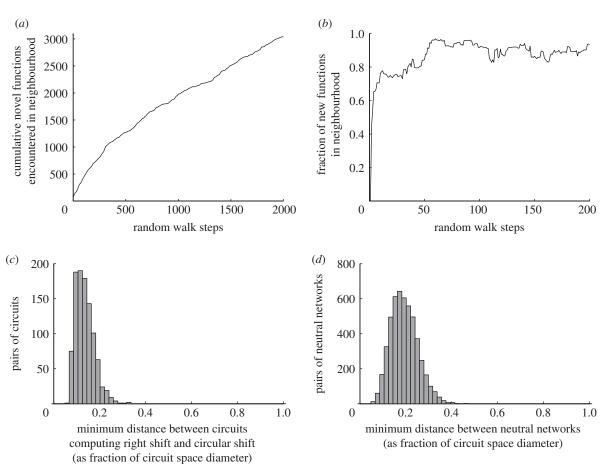


Figure 4. (a) Many novel functions are encountered in a circuit's neighbourhood during a function-preserving random walk. The data are based on a  $4 \times 4$  circuit computing a function with frequency  $f = 5.1 \times 10^{-5}$ , the highest observed frequency in our sample. The horizontal axis represents the number of steps of the random walk, while the vertical axis shows the cumulative number of novel functions encountered in the neighbourhood. The evolutionary dynamics of such a random walker is identical to that of a population of circuits  $N\mu < 1$ , where N is the population size and  $\mu$  is the mutation rate, the rate at which a circuit's configuration changes per circuit and generation. Such a population is monomorphic most of the time, and would visit every circuit in a neutral network with equal probability. (b) The fraction of unique functions in a neighbourhood is very high, even at small distances from the starting circuit. The horizontal axis represents the number of steps of the random walk, while the vertical axis shows the fraction u of unique functions found in the neighbourhood of  $C_i$ , at the *i*th step of the random walk, relative to the starting circuit  $C_0$ . (c,d) The distribution of minimal distances between neutral networks. (c) Pairs of networks computing right-shift and circular left-shift functions. (d) Pairs of networks computing other functions. See text for details.

computing the right-shift function to one computing the circular left-shift function (and vice versa) via merely three changes. We also determined the minimal distances between circuits for 5000 function pairs with low frequency in our sample (see the electronic supplementary material). Figure 4d indicates the distribution of these minimal distances. The median of this distribution is D = 0.19, implying that most distances are smaller than one-fifth of the diameter of the circuit space. This corresponds to a vanishingly small fraction of the circuit space, much less than  $10^{-16}$ . For comparison, the median distance of randomly chosen circuits is given by D = 0.85. The minimum distances we observed are thus typically guite small, especially considering that the maximum distance between any two circuits within a neutral set is often as high as the circuit space's diameter. These observations imply that a large number of new functions are accessible by making few elementary changes to any one circuit.

### 3. DISCUSSION

We studied here a computational model of digital electronic circuits with various sizes. These circuits form an enormous circuit space that contains an astronomical number of circuits with different internal architecture. Circuits in this space can compute very large numbers of logic functions. Circuits computing any one function typically form large connected neutral networks that span circuit space. In other words, one can navigate from one circuit on the network to another through a series of small function-preserving changes in circuit configuration. Some functions have larger neutral networks than others. Typical member circuits of a neutral network have many neighbours that compute the same function. They are therefore robust or faulttolerant to small changes in their architecture. A circuit that changes its architecture randomly while preserving its function explores a neutral network through a random walk. In its neighbourhood, such a random

walker encounters ever-increasing numbers of novel functions. Different neutral networks are typically close-by in circuit space. That is, a few steps away from a neutral network are typically sufficient to generate a circuit that can compute an arbitrary new function.

Analogous properties have earlier been identified in biological systems on various levels of organization, such as proteins (Lipman & Wilbur 1991; Babajide *et al.* 1997; Ferrada & Wagner 2008) and RNA (Schuster *et al.* 1994; Huynen 1996; Wagner 2008*b*), regulatory networks (Ciliberti *et al.* 2007; Munteanu & Solé 2008) and metabolic networks (Rodrigues & Wagner 2009). These properties are important for the robustness of biological systems to genetic change, and for their ability to acquire new functions (phenotypes) through random change of system parts. Our work shows that technological systems can be designed to take advantage of such properties, an observation that has multiple implications for designing evolvable hardware, as we will discuss below.

A number of limitations of our work are worth highlighting. In applications, physical factors such as temperature and voltage also play a role: there are even many fine differences between two silicon chips, such that circuits evolved on one silicon chip are not guaranteed to work on another (Thompson 1995). Second, there are differences between computer simulation of a circuit and its implementation in hardware. For example, issues such as power consumption, robustness to temperature variations and trade-offs between functional flexibility and performance play a role in choosing an electronic circuit for a given task. There are also subtle aspects of semiconductor physics that circuits evolved on hardware may exploit, but that are usually avoided by designers and not considered in software simulations (Thompson 1995). Our work does not address these issues. Third, some properties of our (or any other) study system may depend on the choice of representation for a circuit's architecture. An exploration of this dependency is beyond the scope of this work. Fourth, we do not know how our observations scale to much larger circuits comprising thousands to millions of gates. Fifth, because of the astronomical numbers of circuits and functions, one needs to resort to sampling to understand circuit space. The last concern is not limiting if one is interested in generic properties of this space, as we are.

Past work suggested that neutral, that is, functionpreserving change is important for the ability to evolve new functions in digital logic circuitry, software and Boolean function landscapes (Banzhaf 1994; Harvey & Thompson 1996; Ebner 1999; Miller 1999; Miller & Thomson 2000; Ebner  $et \ al. \ 2001a,b;$ Vassilev & Miller 2000; Yu & Miller 2001, 2002, 2006; Collins 2006; Banzhaf & Leier 2006; Miller & Smith 2006). Harvey & Thompson (1996) have evolved circuit configurations for a tone-recognition task on hardware (FPGAs). They have also illustrated the existence of neutral networks for the specific circuit they consider. Neutrality has also been studied in cellular signalling circuits represented as Boolean networks (Fernández & Solé 2007). This work illustrates various similarities of a signalling circuit's genotype-phenotype map with corresponding maps of other systems. Our work goes beyond these contributions by systematically exploring circuit space and characterizing generic features of this space, the circuits it contains and the functions they compute. It thus allows us to demonstrate the generic fault-tolerance and evolvability of an important class of technological systems.

One such general statement regards circuit robustness. The design of robust circuits using evolutionary principles has received much attention recently (Thompson 1996a; Keymeulen et al. 2000; Hartmann & Haddow 2004; Macia & Solé 2009). For instance, Keymeulen and collaborators evolved electronic circuits to compute the XNOR logic function. By forcing their circuits to operate in the presence of failure of individual circuit elements, they evolved circuits that were increasingly tolerant against these faults. Similarly, Hartmann & Haddow (2004) used evolutionary algorithms to identify circuits that are tolerant to faults such as random gate failures and noise. These studies focus on specific circuit functions. Our work shows that the ability to design robust and fault-tolerant circuitry is a generic property and holds for many different functions. Circuits computing the same function are typically quite robust to change, but this robustness shows a broad distribution among different circuits. This means that for any one function it is possible to identify circuits that are vastly more fault-tolerant than others, as our example of circuits differing in their robustness by nearly threefold illustrated (electronic supplementary material, figure S7). Such robustness originates in the distributed architecture of a circuit and it does not require additional components such as redundant gates (Wagner 2005a; Macia & Solé 2009). A circuit that is much more robust or fault-tolerant than another circuit thus need not have higher complexity, as measured by its number of logic gates. A related insight emerges from the observation that circuits of the same function form neutral networks in circuit space. It means that evolutionary approaches will be generally useful to identify highly robust circuits. The reason is that sufficiently large populations of circuits that evolve on a neutral network are known to accumulate in regions of the network characterized by high robustness (van Nimwegen et al. 1999; Forster et al. 2006).

A second general insight regards a circuit's ability to compute new functions. In some evolvable hardware applications, circuits that can easily change to compute new functions are highly desirable. For example, YaMoR is a modular robot composed of mechanically homogeneous modules, each of which contains a reconfigurable circuit that allows on-board selfreconfiguration (Moeckel et al. 2005; Upegui & Sanchez 2008). In general, modular robots are capable of dynamically reconfiguring their structure. They are helpful in navigating unknown environments without human intervention and perform versatile tasks, such as those required during space exploration, deep sea mining, or urban search and rescue operations, essentially to navigate extreme environments inaccessible to humans (Marbach & Ijspeert 2005), where the ability to reconfigure navigation circuitry would be useful. Its reconfigurable circuits endow the robots with the ability to learn. The classes of circuits we study would be especially amenable to this task, especially when it is tackled with evolutionary principles. This is because they encounter a rich diversity of novel functions in the neighbourhood of a changing circuit, even if this circuit preserves its function while undergoing random configuration change. Circuit configurations that can access more novel functions in their vicinity may be especially useful in designing systems with adaptive behaviour. Our observation that neutral networks of different functions are located close together in circuit space is also relevant in this regard. Another potential application of such adaptive hardware could be in self-repairing circuitry (Emmert et al. 2000; Habermann et al. 2006), where the ability of reconfiguration can be exploited to fix faults and failures. The existence of large connected neutral networks is also likely to facilitate repairs to maintain function, despite the failure of one or more parts.

The reconfiguration of FPGAs comes with an overhead, which primarily involves the reconfiguration time and reconfiguration data storage space (Chen et al. 2008). These two reconfiguration costs are directly related to the extent of reconfiguration required. FPGAs are amenable to partial reconfiguration, where only some of their internal architecture is changed. Such partial reconfiguration can reduce the time required for reprogramming and speed up reconfiguration (Shirazi et al. 2001; Torresen & Glette 2007). An FPGA design like ours, with its closeness of different neutral networks, can serve to minimize the number of changes necessary to compute a new function. It thus minimizes reconfiguration costs, and also permits an uninterrupted operation of the circuit, which is not possible in the case of a complete reconfiguration.

A third general observation follows from the fact that important circuit features depend on circuit complexity, as measured by the number of gates. For example, more complex circuits tend to be more robust. Electronic supplementary material, figure S11 illustrates two circuits that compute the same function. While the smaller four-gate circuit is sufficient to compute the function, it lacks robustness. The larger 16-gate circuit is much more robust. In addition, the neutral networks of larger circuits may extend farther through genotype space. Large circuits that are evolving also tend to encounter more novel functions in their neighbourhoods. Furthermore, simpler circuits may not be able to compute some logic functions. A case in point is again the space of four-gate circuits. This space comprises  $4.67 \times 10^8$  circuits. These circuits can compute only  $4.05 \times 10^6$  different functions, a small fraction of the possible  $1.8 \times 10^{19}$  Boolean functions with four inputs and four outputs. There are no fourgate circuits that compute the right-shift or the circular left-shift functions. These considerations show that robustness and evolvability of programmable hardware have a price: increasing system complexity.

A fourth observation regards the role of nonfunctional gates, system parts that are not involved in the computation a given circuit carries out. In biological systems, analogies of such parts exist. For example, many amino acids in a protein, many regulatory interactions in a gene regulation circuit and many metabolic reactions in a metabolic reaction network may appear

J. R. Soc. Interface

as 'non-functional' or 'dispensable' (Aharoni et al. 2005; Bloom et al. 2005; Ciliberti et al. 2007; Rodrigues & Wagner 2009). One might be tempted to call such system parts to be 'junk' parts. However, we now know that such parts play a crucial role for evolvability, and it is precisely their ability to vary freely in some environments that allows biological systems to evolve novel phenotypes. For example, in laboratory evolution experiments, proteins with new function evolve often through changes that do not affect the protein's principal function (Aharoni et al. 2005). Unused parts in our circuits have precisely the same role, and they should thus not be named junk. These observations also agree with our analysis of circuit complexity. Circuits of a minimal size may have the merit of computing a function in an elegant and simple way. At the same time, they would be utterly unevolvable. This is why evolvability comes at the price of high complexity.

A choice of circuit size is only one of many choices one has to make in designing reconfigurable hardware. We have explored a particular class of circuits with a limited number of logic gates and feed-forward connections. Many other choices are possible. Some of them may facilitate fault-tolerance and adaptability, others may impair it. The exploration of such system classes, as well as completely different technological systems with complex architectures and diverse functionality provides a fertile ground for future research.

#### 4. METHODS

### 4.1. Representation of FPGAs

We employ a simple vector representation of an FPGA that involves the use of three integers per gate to identify the two inputs and the gate's logic function. To this list we append a list of outputs from the array. The length of this representation is therefore  $3mn + n_0$ , for an FPGA of size  $m \times n$  with  $n_0$  outputs, i.e. computing an  $n_0$ -bit Boolean function. This is also the diameter of the circuit space. The array inputs are numbered from  $1, \ldots, n_{\rm I}$ , while the output of each gate is numbered sequentially, from  $n_{\rm I} + 1, \ldots, n_{\rm I} + mn$ . We consider five gates, viz. OR, AND, XOR, NAND, NOR, which are the most commonly used two-input logic gates. These five gates are represented by integers from 1 to 5. The list of outputs merely indicates which of the mn gate outputs (numbered  $n_{\rm I} + 1, \ldots, n_{\rm I} + mn$ ) are mapped to each of the FPGA array output bits. This representation is similar to the one that is conventionally used in Cartesian genetic programming (Miller *et al.* 2000). The following is a vector representation of the circuit shown in the top panel of the electronic supplementary material, figure S3b:

4 2 3	1 1	5	3	2 2	2 2	2	5	1	7	2	5	2	3	10	5	3	3	3	1	6	6	4	11	12	10	13
~	$\sim$		-	~		$\sim$	~	$\sim$	$\sim$	~	$\sim$	$\sim$	~	-	~	~		$\sim$	~		$\overline{}$	~		-	~	
$L_{11}$	$L_{12}$	2	L	13		$L_{21}$	l	1	-22	2	1	-23	3	L	31		1	-32	2	1	-33	3	outputs			8

where  $L_{ij}$  represents a logic gate in the array in column *i* and row *j*. This vector representation also enables us to easily compute the distance between two circuits—it is the number of 'bits' in the representation that differ between the two circuits, or the Hamming distance

between the two vectors. Neighbours of a circuit represent elementary changes to the wiring of the FPGA. Specifically, the neighbours of a circuit differ exactly in one of the bits of the vector representation (a Hamming distance of one).

### 4.2. Random sampling of circuits

We consider circuits of size  $m \times n$  that map  $n_{\rm I}$  inputs to  $n_{\rm O}$  outputs. Each of the mn logic gates can compute one of the five logic functions  $(n_{\rm G} = 5)$ , which are listed in figure 1a. The circuits we study can be represented by a vector of length  $3mn + n_{\rm O}$  (see the electronic supplementary material). We generate a random circuit by selecting input mappings, gate configurations and output mappings at random, with uniform probability among the set of all possible choices. That is, to each digit in the representation, we assign a value based on an integer drawn from the discrete uniform distribution of all permissible values. This ensures that each circuit in the space is equally likely to appear during sampling. Specifically, we first choose an input mapping from 2nuniformly distributed random integers in  $[1, n_{\rm I}]$ ; mappings that do not use all the  $n_{\rm I}$  inputs are not permissible. Second, we choose the logic function of each gate via a random integer in  $[1, n_G]$ . For a circuit of size  $m \times n$ , we choose the mn gates function independently. Third, we choose the two inputs of each gate such that for an element in column c, the permissible inputs correspond to integers in [1, n(c-1)], and are chosen uniformly from this set.

### 4.3. Fraction of neutral neighbours

We consider two circuits to be neighbours of one another if they differ by an elementary configuration change, i.e. the change in logic function computed by one of the gates of the array, or the change in an input to one of the elements of the array, or a single change in the mapping of inputs or outputs (figure 1c). The vector representation that we have described earlier facilitates the enumeration of neighbours of a particular circuit—each neighbour of a circuit differs in exactly one digit of the representation.

Every circuit has a large number of neighbours; for example, there are  $mn(n_{\rm G}-1)$  neighbours for an  $m \times n$  circuit, which vary only in the configuration of one of the mn gates. This large number arises from the fact that each of the mn gates can be varied, one at a time, to any of the remaining  $n_{\rm G}-1$  possible gate configurations. There are many additional neighbouring circuits that differ in wiring or input–output mappings. To identify the fraction of a circuit's neutral neighbours, that is, neighbours that compute the same function, we simply enumerated all neighbours and determined the function each neighbour computed. We performed this analysis for 1000 circuits, each computing one of the 1000 logic functions we considered.

To estimate a circuit's robustness to gate failure, we generated neighbours of the circuit that differ from it by the failure of a single gate. We define a failed gate as a gate that produces an output value of zero for any possible input. A circuit of size  $m \times n$  has mn circuit

variants with a single gate failure. We computed the fraction of these variants that computed the same function as the circuit, despite their failed gate.

Details on methods for the estimation of the connectedness of two circuits in circuit space and the computation of the minimal distance between two neutral networks are described in the electronic supplementary material.

We are grateful for support through Swiss National Science Foundation grants 315200-116814 and 315200-119697, as well as through the YeastX project of SystemsX.ch.

### REFERENCES

- Aharoni, A., Gaidukov, L., Khersonsky, O., Gould, S. M., Roodveldt, C. & Tawfik, D. S. 2005 The 'evolvability' of promiscuous protein functions. *Nat. Genet.* **37**, 73–76. (doi:10.1038/ng1482)
- Babajide, A., Hofacker, I. L., Sippl, M. J. & Stadler, P. F. 1997 Neutral networks in protein space: a computational study based on knowledge-based potentials of mean force. *Fold Des.* 2, 261–269.
- Balch, M. 2003 Complete digital design. New York, NY: McGraw-Hill.
- Banzhaf, W. 1994 Genotype-phenotype-mapping and neutral variation-a case study in genetic programming. In PPSN III: Proc. Int. Conf. on Evolutionary Computation. The Third Conference on Parallel Problem Solving from Nature (eds T. Yu, R. Riolo & B. Worzel), pp. 322-332. London, UK: Springer.
- Banzhaf, W. & Leier, A. 2006 Evolution on neutral networks in genetic programming. In *Genetic programming theory* and practice III, vol. 9, pp. 207–221. USA: Springer.
- Bloom, J. D., Silberg, J. J., Wilke, C. O., Drummond, D. A., Adami, C. & Arnold, F. H. 2005 Thermodynamic prediction of protein neutrality. *Proc. Natl Acad. Sci. USA* **102**, 606–611. (doi:10.1073/pnas.0406744102)
- Bradley, D. W. & Tyrrell, A. M. 2000 Immunotronics: hardware fault tolerance inspired by the immune system. In *ICES '00: Proc. of the 3rd Int. Conf. on Evolvable Systems*, pp. 11–20. London, UK: Springer.
- Chen, W., Wang, Y., Wang, X. & Peng, C. 2008 A new placement approach to minimizing FPGA reconfiguration data. In Int. Conf. on Embedded Software and Systems, 2008. ICESS '08, Chengdu, China, 29–31 July 2008, pp. 169–174. Washington, DC: IEEE Computer Society Press. (doi:10.1109/ICESS.2008.20)
- Ciliberti, S., Martin, O. C. & Wagner, A. 2007 Innovation and robustness in complex regulatory gene networks. *Proc. Natl Acad. Sci. USA* **104**, 13591–13596. (doi:10.1073/ pnas.0705396104)
- Collins, M. 2006 Finding needles in haystacks is harder with neutrality. *Genetic Programm. Evol. Mach.* 7, 131–144. (doi:10.1007/s10710-006-9001-y)
- Coren, I. & Krishna, C. 2007 *Fault-tolerant systems*. CA, USA: Morgan Kauffman.
- Ebner, M. 1999 On the search space of genetic programming and its relation to nature's search space. In Proc. 1999 Congress on Evolutionary Computation, 1999. CEC '99, Washington, DC, 6–9 July 1999, vol. 2. Washington, DC: IEEE. (doi:10.1109/CEC.1999.782609)
- Ebner, M., Langguth, P., Albert, J., Shackleton, M. & Shipman, R. 2001*a* On neutral networks and evolvability. In *Proc. of the 2001 Congress on Evolutionary Computation, Seoul, South Korea, 27–30 May 2001*, vol. 1, pp. 1–8. Washington, DC: IEEE. (doi:10.1109/CEC.2001. 934363)

- Ebner, M., Shackleton, M. & Shipman, R. 2001b How neutral networks influence evolvability. *Complexity* 7, 19–33. (doi:10.1002/cplx.10021)
- Emmert, J., Stroud, C., Skaggs, B. & Abramovici, M. 2000 Dynamic fault tolerance in FPGAs via partial reconfiguration. In FCCM '00: Proc. of the 2000 IEEE Symposium on Field-Programmable Custom Computing Machines, pp. 165–174. Washington, DC, USA: IEEE Computer Society.
- Fernández, P. & Solé, R. V. 2007 Neutral fitness landscapes in signalling networks. J. R. Soc. Interface 4, 41–47. (doi:10. 1098/rsif.2006.0152)
- Ferrada, E. & Wagner, A. 2008 Protein robustness promotes evolutionary innovations on large evolutionary timescales. Proc. R. Soc. B 275, 1595–1602. (doi:10.1098/ rspb.2007.1617)
- Ferrer i Cancho, R., Janssen, C. & Solé, R. V. 2001 Topology of technology graphs: small world patterns in electronic circuits. *Phys. Rev. E.* 64, 046119.
- Fisher, R. 1997 Hypermedia image processing reference. New York, NY: Wiley.
- Forster, R., Adami, C. & Wilke, C. O. 2006 Selection for mutational robustness in finite populations. J. Theoret. Biol. 243, 181–190. (doi:10.1016/j.jtbi.2006.06.020)
- Greenwood, G. 2007 Introduction to evolvable hardware. New York, NY: IEEE Press.
- Habermann, S., Kothe, R. & Vierhaus, H. T. 2006 Built-in self repair by reconfiguration of FPGAs. In *IOLTS 2006: Proc.* of the 12th IEEE Int. On-Line Testing Symposium, Lake Como, Italy, 10–12 July 2006, pp. 187–188. Washington, DC: IEEE Computer Society Press. (doi:10.1109/IOLTS. 2006.13)
- Haddow, P. & Tufte, G. 2000 An evolvable hardware FPGA for adaptive hardware. In Proc. of the 2000 Congress on Evolutionary Computation, La Jolla, CA, 16–19 July 2000, vol. 1, pp. 553–560. Washington, DC: IEEE. (doi:10.1109/CEC.2000.870345)
- Hartmann, M. & Haddow, P. 2004 Evolution of faulttolerant and noise-robust digital designs. *IEE Proc. Comput. Digital Tech.* **151**, 287–294. (doi:10.1049/ipcdt:20040014)
- Harvey, I. & Thompson, A. 1996 Through the labyrinth evolution finds a way: a silicon ridge. In *ICES '96: Proc. of the 1st Int. Conf. on Evolvable Systems, Tsukuba, Japan, 7–8 October 1996* (eds T. Higuchi, M. Iwata & W. Lei), pp. 406–422. London, UK: Springer.
- Holland, J. 1992 Adaptation in natural and artificial systems. Cambridge, UK: MIT Press.
- Hollingworth, G., Smith, S. & Tyrell, A. 2000 The intrinsic evolution of virtex devices through internet reconfigurable logic. In *ICES '00: Proc. of the Third Int. Conf. on Evolvable Systems, Edinburgh, UK, 17–19 April 2000* (eds J. Miller, A. Thompson, P. Thompson & T. C. Fogarty), pp. 72–79. London, UK: Springer.
- Huynen, M. A. 1996 Exploring phenotype space through neutral evolution. J. Mol. Evol. 43, 165–169.
- Irvine, K. 2007 Assembly language for Intel-based computers. Upper Saddle River, NJ: Pearson Prentice Hall.
- Keymeulen, D., Zebulum, R., Jin, Y. & Stoica, A. 2000 Faulttolerant evolvable hardware using field-programmable transistor arrays. *IEEE Trans. Reliability* 49, 305–316. (doi:10.1109/24.914547)
- Kitano, H. 2005 Scientific and technical challenges for systems biology. In Systems biology (eds L. Alberghina & H. V. Westerhoff), pp. 373–385. Topics in Current Genetics, vol. 13. Berlin/Heidelberg, Germany: Springer. (doi:10. 1007/b137124)
- Koza, J. 1992 Genetic programming. Oxford, Oxfordshire: Oxford University Press.

- Lipman, D. J. & Wilbur, W. J. 1991 Modelling neutral and selective evolution of protein folding. *Proc. R. Soc. Lond. B* 245, 7–11. (doi:10.1098/rspb.1991.0081)
- Macia, J. & Solé, R. V. 2009 Distributed robustness in cellular networks: insights from synthetic evolved circuits. J. R. Soc. Interface 6, 393–400. (doi:10.1098/rsif.2008. 0236)
- Marbach, D. & Ijspeert, A. 2005 Online optimization of modular robot locomotion. In Proc. of the IEEE Int. Conf. on Mechatronics and Automation (ICMA 2005), Niagra Falls, Canada, 29 July-1 August 2005, pp. 248-253. Washington, DC: IEEE.
- McCulloch, W. S. 1960 The reliability of biological systems. In Self-organizing systems (eds M. C. Yovits & S. Cameron), pp. 264–281. New York, NY: Pergamon Press.
- Meyer-Baese, U. 2007 Digital signal processing with field programmable gate arrays. Berlin, Germany: Springer.
- Miller, J. F. 1999 An empirical study of the efficiency of learning Boolean functions using a Cartesian genetic programming approach. In Proc. of the Genetic and Evolutionary Computation Conference, vol. 2 (eds W. Banzhaf, J. Daida, A. E. Eiben, M. H. Garzon, V. Honavar, M. Jakiela & R. E. Smith), pp. 1135–1142. FL, USA: Morgan Kaufmann.
- Miller, J. F. & Smith, S. L. 2006 Redundancy and computational efficiency in cartesian genetic programming. *IEEE Trans. Evol. Comput.* 10, 167–174. (doi:10.1109/ TEVC.2006.871253)
- Miller, J. F. & Thomson, P. 2000 Cartesian genetic programming. In *EuroGP* (eds R. Poli, W. Banzhaf, W. B. Langdon, J. F. Miller, P. Nordin & T. C. Fogarty), vol. 1802 of *Lecture Notes in Computer Science*, pp. 121– 132. Springer.
- Miller, J. F., Job, D. & Vassilev, V. K. 2000 Principles in the evolutionary design of digital circuits—Part II. Genetic programming and evolvable machines 1, 259–288. (doi:10.1023/A:1010066330916)
- Millet, P. & Heudin, J.-C. 1998 Fault tolerance of a large-scale mind architecture using a genetic algorithm. In *Evolvable* systems: from biology to hardware, pp. 356–363. Berlin/ Heidelberg, Germany: Springer.
- Mitchell, M. 1996 An introduction to genetic algorithms. Cambridge, UK: MIT Press.
- Moeckel, R., Jaquier, C., Drapel, K., Upegui, A. & Ijspeert, A. 2005 YaMoR and Bluemove—an autonomous modular robot with bluetooth interface for exploring adaptive locomotion. In Proc. of the 8th Int. Conf. on Climbing and Walking Robots, London, UK, 12–15 September 2005 (eds M. O. Tokhi, G. S. Virk & M. A. Hossain), pp. 685–692. London, UK: Springer.
- Munteanu, A. & Solé, R. V. 2008 Neutrality and robustness in evo-devo: emergence of lateral inhibition. *PLoS Comput. Biol.* 4, e1000 226. (doi:10.1371/journal.pcbi.1000226)
- Ray, T. S. 1991 Is it alive or is it GA? In Proc. of the 1991 Int. Conf. on Genetic Algorithms (eds R. K. Belew & L. B. Booker), pp. 527–534. CA, USA: Morgan Kaufmann.
- Rodrigues, J. F. M. & Wagner, A. 2009 Evolutionary plasticity and innovations in complex metabolic reaction networks. *PLoS Comput. Biol.* 5, e1000613. (doi:10. 1371/journal.pcbi.1000613)
- Schuster, P., Fontana, W., Stadler, P. F. & Hofacker, I. L. 1994 From sequences to shapes and back: a case study in RNA secondary structures. *Proc. R. Soc. Lond. B* 255, 279–284. (doi:10.1098/rspb.1994.0040)
- Shirazi, N., Benyamin, D., Luk, W., Cheung, P. Y. K. & Guo, S. 2001 Quantitative analysis of FPGA-based database searching. J. VLSI Signal Process. Syst. 28, 85–96. (doi:10.1023/A:1008163222529)

- Solé, R. V., Ferrer i Cancho, R., Montoya, J. M. & Valverde, S. 2002 Selection, tinkering, and emergence in complex networks. *Complex* 8, 20–33. (doi:10.1002/cplx.10055)
- Stallings, W. 2006 Cryptography and network security. Upper Saddle River, NJ: Pearson/Prentice Hall.
- Tempesti, G., Mange, D. & Stauffer, A. 1997 A robust multiplexer-based FPGA inspired by biological systems. J. Syst. Archit. 43, 719–733. (doi:10.1016/S1383-7621(94)00312-2)
- Thompson, A. 1995 Evolving electronic robot controllers that exploit hardware resources. In Advances in artificial life: Proc. 3rd Eur. Conf. on Artificial Life (ECAL95) (eds F. Morán, A. Moreno, J. J. Merelo & P. Chacon), vol. 929 of LNAI, pp. 640–656. Berlin, Germany: Springer.
- Thompson, A. 1996a Evolutionary techniques for fault tolerance. In Proc. UKACC Int. Conf. on Control 1996 (CONTROL'96) (eds T. Higuchi, M. Iwata & W. Liu), pp. 693–698. IEE Conference Publication no. 427.
- Thompson, A. 1996b Silicon evolution. In GECCO '96: Proc. of the 1st Annual Conf. on Genetic Programming, pp. 444– 452. Cambridge, MA, USA: MIT Press.
- Thompson, A. 1997 An evolved circuit, intrinsic in silicon, entwined with physics. In *First Int. Conf. on Evolvable* systems: from biology to hardware, *ICES96*, *Tsukuba*, *Japan*, 7–8 October 1996 (eds T. Higuchi, M. Iwata & W. Liu), pp. 390–405. Berlin/Heidelberg, Germany: Springer.
- Torresen, J. & Glette, K. 2007 Improving flexibility in on-line evolvable systems. In Evolvable systems: from biology to hardware, Seventh Int. Conf., ICES 2007, Wuhan, China, 12–15 September 2005 (eds L. Kang, Y. Liu & S. Zeng), pp. 391–402. London, UK: Springer (doi:10.1007/978-3-540-74626-3)
- Upegui, A. & Sanchez, E. 2008 *Reconfigurable computing*, chap. Evolvable FPGAs, pp. 725–752. San Diego, CA: Morgan Kaufmann.
- van Nimwegen, E., Crutchfield, J. P. & Huynen, M. 1999 Neutral evolution of mutational robustness. *Proc. Natl Acad. Sci. USA* 96, 9716–9720.
- Vassilev, V. K. & Miller, J. F. 2000 The advantages of landscape neutrality in digital circuit evolution. In *ICES '00:*

*Proc. of the 3rd Int. Conf. on Evolvable Systems*, pp. 252–263. London, UK: Springer.

- von Neumann, J. 1956 Probabilistic logics and synthesis of reliable organisms from unreliable components. In Automata studies (eds C. Shannon & J. McCarthy), pp. 43– 98. Princeton, NJ: Princeton University Press.
- Wagner, A. 2005a Distributed robustness versus redundancy as causes of mutational robustness. *Bioessays* 27, 176– 188. (doi:10.1002/bies.20170)
- Wagner, A. 2005b Robustness and evolvability in living systems. Princeton, NJ: Princeton University Press.
- Wagner, A. 2008a Neutralism and selectionism: a networkbased reconciliation. Nat. Rev. Genet. 9, 965–974. (doi:10.1038/nrg2473)
- Wagner, A. 2008b Robustness and evolvability: a paradox resolved. Proc. R. Soc. B 275, 91–100. (doi:10.1098/ rspb.2007.1137)
- White, R. & Miles, F. 1996 Principles of fault tolerance. In Proc. of the 11th Annual Applied Power Electronics Conf. and Exposition. APEC '96, San Jose, CA, 3–7 March 2006, vol. 1, pp. 18–25. Washington, DC: IEEE. (doi:10.1109/APEC.1996.500416)
- Yu, T. & Miller, J. 2001 Neutrality and the evolvability of Boolean function landscape. In *Genetic programming* (eds J. Miller, M. Tomassini, P. L. Lanzi, C. Ryan, A. G. B. Tettamanzi & W. B. Langdon), vol. 2038 of *Lecture Notes in Computer Science*, chap. 16, pp. 204–217. Berlin/Heidelberg, Germany: Springer. (doi:10.1007/3-540-45355-5\_16)
- Yu, T. & Miller, J. 2002 Finding needles in haystacks is not hard with neutrality. In *Genetic programming* (eds J. A. Foster, E. Lutton, J. Miller, C. Ryan & A. Tettamanzi), vol. 2278 of *Lecture Notes in Computer Science*, chap. 2, pp. 46–54. Berlin/Heidelberg, Germany: Springer. (doi:10.1007/3-540-45984-7\_2)
- Yu, T. & Miller, J. F. 2006 Through the interaction of neutral and adaptive mutations, evolutionary search finds a way. *Artif. Life* **12**, 525–551. (doi:10.1162/artl.2006.12.4.525)
- Zipf, G. K. 1972 Human behaviour and the principle of least effort. An introduction to human ecology. New York, NY: Hafner.